SUITABLE ACCESSORIES FOR YOUR WELLNESS PROJECT





Index

Steam hoses	Page2
Hoseclamps	Page3
Insualtion hoses (EcoTherm)	Page 4
Fragrance pump	Page5
Steam inlets	Page6
Fans	Page7
Regulator and Temperature sensors	Page7
Steambath control and displays	Page8-9
Mounting sleeves and spotss	Page10-11
LED Controller	Page 12
Push-button plates	Page13
Mounting material	Page14-15
Water treatment	Page16-17





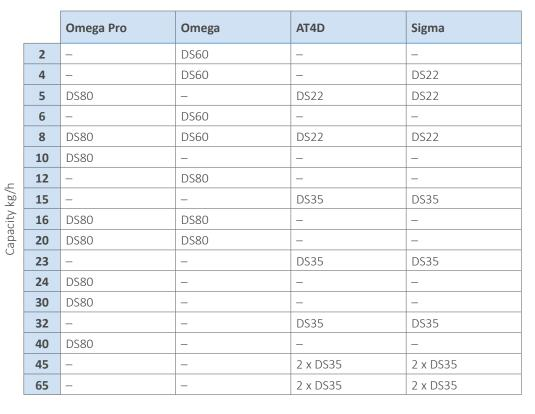
Features of our steamhoses:

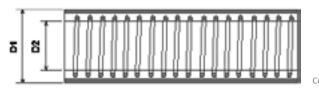
- High side pressure stability
- Odourless
- Hygienic
- Inner layer as per NSF61 (drinking water)
- Outer layer as per UL94V0 (flame resistant)
- Operating temperature-25°C to 105°C











Construction of steam hose (cross section)

ArtNo.	Туре	Inner- diameter D2	Outer- diameter D1	Roll length	Order information
2586148	DS22	22.0 mm	31.0 mm	20 m	Complete roll only
2586142*				100 m	By the meter, up to 19 m
2586149	DS60	29.5 mm	40.0 mm	20 m	Complete roll only
2586144*				100 m	By the meter, up to 19 m
2586150	DS35	35.0 mm	46.0 mm	20 m	Complete roll only
2586145*				80 m	By the meter, up to 19 m
2586152	DS80	43.5 mm	55.5 mm	20 m	Complete roll only
2586147*				60 m	By the meter, up to 19 m

Hoseclamps for steamhoses



Matching hoseclamp to DS22 Art.-No. 1100432: Includes 2 pcs. of hoseclamps

Matching hoseclamp to DS60 Art.-No. 2591276: Includes 2 pcs. of hoseclamps

Matching hoseclamp to DS35 Art.-No. 2539583: Includes 2 pcs. of hoseclamps Art.-No. 2539584: Includes 10 pcs. of hoseclamps

Matching hoseclamp to DS80 Art.-No. 2538898: Includes 2 pcs. of hoseclamps Art.-No. 2538899: Includes 10 pcs. of hoseclamps


Insulation hose EcoTherm



Good to know:

The insulation hose forms an air cushion around the steam hose and thus has a heat-insulating function, which reduces the formation of condensation in the steam hose. Therefore, in addition to the insulation hose, an O-ring is required for sealing.

Operating temperatur -40°C to 125°C



ArtNo.	Туре	Inner-Ø D2	Outer-Ø D1	Roll length	Order information
2538838	EcoTherm22	40 mm	49 mm	20 m	By the meter, up to 19 m
2538839	EcoTherm60	55 mm	64 mm	20 m	By the meter, up to 19 m
2538840	EcoTherm80	70 mm	80 mm	20 m	By the meter, up to 19 m

*Specify desired length when ordering

Which insulation hose (EcoTherm) fits to which steam hose (DS)?

EcoTherm22 to DS22

ArtNo.	2538838	ArtNo.	2538839
Includes:	Sold by the meter until 19m*	Includes:	Sold by the meter until 19m*
ArtNo.	2538900	ArtNo.	2539585
Includes:	2 pcs. O-rings to Eco Therm 22	Includes:	2 pcs. O-rings to Eco Therm 60
ArtNo.	2538901	ArtNo.	2539586
Includes:	10 pcs. O-rings to EcoTherm 22	Includes:	10 pcs. O-rings to EcoTherm 60

EcoTherm60 to DS60

ArtNo.	2538839
Includes:	Sold by the meter until 19m*
ArtNo.	2538902
Includes:	2 pcs. O-rings to Eco Therm 60

Art.-No. 21 Includes: 10

2538903 10 pcs. O-rings to EcoTherm 60

EcoTherm80 to DS80

EcoTherm60 to DS35

ArtNo.	2538840
Includes:	Sold by the meter until 19m*

 Art.-No.
 2538908

 Includes:
 2 pcs. O-r

2 pcs. O-rings to Eco Therm 80

Art.-No. 2538 Includes: 10 p

2538909 10 pcs. O-rings to EcoTherm 80

Accessoiries fragrance injection



Fragrance dosing pump Art.-No. 2560460: 230VAC Fragrance dosing pump



Hose silicone Art.-No. 2591502 : Hose silicone Ø 6/4 per Meter



Suction hose Art.-No. 2568956



Injector

Art.-No. 2400529:Injector fragrance Ø 22 mmArt.-No. 2591270:Injector fragrance Ø 30 mmArt.-No. 2400530:Injector fragrance Ø 35 mmArt.-No. 2591269:Injector fragrance Ø 45 mm



Assembly station

At the practical assembly station, the filter cartridge and the perfume pump can be attached and the perfume container safely parked.

Dimensions: W 402 mm, H 600 mm, D 193 mm Art.-No. 2591019

Replacement cartridge:

Art.-No. 2590308: Filter cartridge S Art.-No. 2590309: Filter cartridge L Art.-No. 2591018: Filter head

Steam inlet



DDS22 Steam bath nozzle

Small steam bath nozzle for max. 4kg/h capacity For steam hose DS22 with Ø22 mm Art.-No. 2402732 Steam nozzle set W22

fits with steam hose DS22 Ø 22 mm, Art.-No. 2560985 **Steam nozzle set W30**

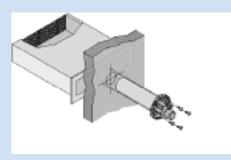
fits with steam hose DS60 Ø30 mm, Art.-No. 1119246

Steam nozzle set W35

fits with steam hose DS35 Ø35 mm, Art.-No. 2560986

Steam nozzle set W45

fits with steam hose DS80 Ø45 mm, Art.-No. 1119247



High quality steel steam outlet element for use with steam nozzle set W22/W30, Art.-No, 2591790

Steam Inlet

Steam inlet for the mixing and inserting of steam and fresh air into the steam room. For a dense steam appearance and a lower temperature of the inserted steam:

- Mixing tube made of stainless steel V4A with connections for fresh air and steam
- Diameter 110 mm, Installation length 280 mm
- Cover made of stainless steel V4A 140 x 140 mm with fixation screws
- Thread for steam hose 1"

Dimensions:

Ø110 mm, installation length 280 mm Cover 140 x 140 x 22,5 mm with fixing screws and mounting flange. Art.-No. 2591794

Fans and regulator

Temperature sensor



Fan

Special 3-stage insertion tube fan for Ø 150 mm. Nom. Voltage: 24V 1~50/6Hz Current draw: 2.25/2.20A Power consumption: 40 Watt. Speed / min-1 2760/3200 Type of protection: IP20 Art.-No. 2591409



Backflow flap Made of galvanised sheet steel DN100 für Ø100 mm Art.-No. 2591829

Tube fan

Multivent MV 100A 220-240V 50Hz 15W for spacesaving installation in the tube. Connection for Ø100 mm. Can be used for supply or exhaust air. Nom. voltage: 230V, 50 Hz Delivery rate min./max: 150/190 Vm³/h Type of protection: IP44 Art.-No. 2591828



Electric regulator 1A 230V 50Hz for surface mounting. Speed controller, Continuously adjustable Art.-No. 2591827

Temperature sensor

Temperature sensor with integrated safety temperature limiter (STB). The mounting kit for a wall thickness of 40 to 90 mm includes a M20 x 1.5 mm cable gland, threaded sleeve, two Orings and a flat gasket. Sensor type KTY81-110 TF: 76°C + 0/-10°C Art.-No. 2558235

Rod temperature sensor for bench heating

or confined space conditions. KTY81-110 for bench heating Length: 42 mm x Ø 6 mm Art.-No. 2557225 Blind temperature sensor Blind stainless steel V4A for temperature sensor with Ø 6 mm metal sleeve. Approximately 35 mm outside diameter including grub screw for fixing the sensor element. Mounting hole of cabin lining 14 mm. Art.-No, 2591801

Temperature sensor for sauna

Temperature sensor KTY81-110, STB Type SF139R, Temperature range 139° +/-2°C Ø55 mm Art.-No. 2595773



Spa Control Delta



Technical data:

Condair Spa Control Delta Box			
Nominal power	Sauna	max. 9 kW	
	Benchheating	1 kW	
	Wallheating	1 kW	
	Accessoires	1 kW	
Dimensions (W x H x D)	353 x 353 x 107 mm		
Net weight	5,5 kg		
Control voltage	230 V		
Heating voltage	400 V		
Type of protection	IPX4		

Application	Variant
Steambath	standard
Steambath with benchheating	Benchheating
Caldarium	Bench and wallheating
Rasul	Bench and wallheating
Finnsauna	Finnsauna
Bio sauna for sauna heater with integrated steamer	Bio sauna (generator and Spa Control Delta)
Bio sauna for pure sauna heater, steam produced by ES4-2	Fin sauna
Dual cabin	Fin sauna

Spa Control Delta

The innovative spa control for simultaneous control of steam bath, caldarium, rasul and different sauna variants such as bio and fin sauna.

It is possible to control various accessories such as light, fragrance, fan, freely configurable relay. It enables managing a steam bath and a fin sauna simultaneously and independently of each other with the same display. Operation is via a modern touch display, which is available in various versions.

Customisable display, you can upload your logo to appear on the screen.

Advantages:

- The controller can control a steam bath and a sauna simultaneously and independently of each other.
- Easy switch between steam bath and sauna on the display.
- Flexible number of displays, one for both cabins or one for each cabin.
- Integrated web server where device settings can be managed.
- Smart Home connection via optional KNX gateway, Modbus integrated as standard.
- Keepwarm function saves energy

Option:

ArtNo.	5250001:	Spa Control Delta Standard
ArtNo.	5250002:	Spa Control Delta with benchheating
ArtNo.	5250003:	Spa Control Delta with bench- and wall- heating for Rasul and Caldarium
ArtNo.	5250004:	Spa Control Delta for Finnsauna
ArtNo.	5250005:	Spa Control Delta for Bio sauna
ArtNo.	2591666:	Display cable shielded (50m)
ArtNr.	2595463:	Display cable shielded (per meter)

Displays







Omega Spa Display

Art.-No. 2591660: Display with flush-mounted housing Art.-No. 2591661: Display with surface-mounted housing

Omega Spa Display, waterproof

Art.-No. 2600624: Display with flush-mounted housing, IPX7, SPA Control Art.-No. 2600626: Display with surface-mounted housing, IPX7, SPA C.

AT4D Spa Display

Art.-Nr. 2604944: Display with flush-mounted housing Art.-Nr. 2604931: Display with surface-mounted housing

AT4D Spa Display, waterproof

Art.-No. 600627: UP housing (incl. mounting material), IPX7, AT4D Art.-No. 2600628: AP housing (incl. mounting material), IPX7, AT4D

Display cable

Art.-No. 2591666: Display cable shielded (50 m) Art.-No. 2595463: Display cable shielded (per meter)

Decoration panels to Omega und AT4D Spa Display

Art.-No. 2590183: Decoration panel steel Art.-No. 2590185: Decoration panel glass white Art.-No. 2590186: Decoration panel glass black

Centring frame

Art.-No. 2590188: Centring frame & Seal. Only centring frame and sealing for usage of custom made decoration panel

Gateway

for installation and operation of Modbus, KNX & Amazon Echo (Alexa) interfaces, Art.-No. 2595772)

Remote Display for AT4D


Remote Display AT4D in plastic housing IP 65 (W 170 x H 280 x D 60 mm) for wall mounting. Version for flush-mounting not available anymore.

A three-inch grafic user interface provides easy access to important operating parameters such as temperature, lighting, cabin ventilation and fragrance injection. Remote control up to 8 generators. In hotels, health clubs and spa complexes, you have simple control of steam bath from reception or other remote site. Art.-No. 2560646

Connection cable must be ordered separately

Art.-No. 2591667: Clamps for shielding (5 pcs)

Mounting sleeve for spots and push-buttons







Good to know:

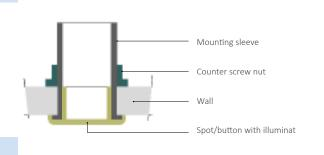
- Step 1: Find the correct mounting sleeve
- Step 2: Select warm white spot, coloured spot or steam bath button
- Step 3: Choose the correct length of the extension cable

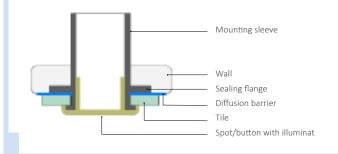
Mounting sleeve for coated GFK/Alu Surfaces:

Mounting hole 42 mm, mounting sleeve Ø 42 x 110 mm and nut, total length 113 mm (shortenable) Art.-No. 2591797

Mounting sleeve for surfaces to be tiled:

For tiled wet rooms / steam baths Mounting hole 42 mm, mounting sleeve Ø 42 x 110 mm and nut, total length 113 mm (shortenable) with sealing flange and 6 screws for fixation Art.-No. 2591798





LED-Spots and Piezo push button



LED spot warm white

Built-in lamp VA chromed Type of protection: IP 65 LED warm white 1 Watt Lense frosted Cover Ø60 mm Incl. connecting cable 20 cm Plug type: JST Art.-No. 2591804

LED RGB Spot

Built-in lamp VA chromed Type of protection: IP 65 LED-RGB 3x1 Watt Lense frosted Cover Ø60 mm Incl. connecting cable 20 cm Plug type: JST Art.-No, 2591806

Push button red

Piezo push button with red ring illumination 24VDC Installed in holder/ cover screen innox. Chrome plated 60 mm outer diameter 7 m wire 5 x 0.25 mm² with connector. For installation in mounting sleeve Ø42 mm Connection wire JST Art.-No. 2591795

Push button blue

Piezo push button with blue ring illumination 24VDC Installed in holder/ cover screen innox. Chrome plated 60 mm outer diameter 7m wire 5 x 0.25mm² with connector. For installation in mounting sleeve Ø42 mm Connection wire JST Art.-No. 2591796

Extension cable for LED Spots

With plug and coupling JST 4 poles, colour code (white)Art.-No. 2591814: Extension cable1.0 mArt.-No. 2591815: Extension cable1.5 mArt.-No. 2591816: Extension cable2.5 mArt.-No. 2591817: Extension cable5.0 mArt.-No. 2591818: Extension cable7.0 mArt.-No. 2591819: Extension cable15.0 m

Specify desired length when ordering

LED Controller for RGB and warm white spots





Technical data:

Electrical supply	230V/AC 50-60 Hz
Power supply	42VA/0.4 A
Operating temperature	0 to +50°C
Weight	1,5 kg
W x H x D	13 x 18 x 9 cm

Good to know:

The settings of the lighting programs are made on the rotary switch. Optionally, it can be controlled with a 4-digit code.

If more than 10 spots are needed, the RGB control can be extended by a "slave" module.

Controller LED warm white

For max. 1-12 pcs. 1W spots. 1 x converter 350mA LCM-40 constant current. Incl. poti for dimming on housing Power supply cable 2m white, 230V/AC- 1,1A 7 m cable to spot 1 JST + end plug Art.-No. 2591805

Controller LED RGB

15 different light programmes can be choosen by a code switch Synchronous colour gradient. Dimmable via poti on housing Output RGB-LED Spot 350 mA 1-10 Power supply 230 VAC with plug 230 VAC 1 Ph 50Hz 50W 7 m cable to spot 1 JST + end plug Art.-No. 2591807

Push button plates with flush-mountend housing

Technical data push button plates:

Supply voltage	12-24 VDC
Switching power	max. 1 Watt
Dimensions 1-fold push button plate	76 x 109 mm
Dimensions 2-fold push button plate	76 x 142 mm
Dimensions 3-fold push button plate	76 x 175 mm
Dimensions 4-fold push button plate	76 x 208 mm

Technical data flush-mounted housing:

Dimensions housing for 1-fold push-button plate	96x129x52 mm (WxHxD)
Dimensions housing for 2-fold push-button plate	96x162x52 mm (WxHxD)
Dimensions housing for 3-fold push-button plate	96x195x52 mm (WxHxD)
Dimensions housing for 4-fold push-button plate	96x228x52 mm (WxHxD)





Good to know:

Please remember to include a tube d25 for laying the pushbutton cable

Push-button plates:

Dibond button plates with illuminated piezo push-button: Plates optionally with 1- 4 piezo buttons; blue ring illumination and indentation for name tags: 7 m cable and screws M4x30

Art.-No. 2591799:Push-button plates 1-foldArt.-No. 2591800:Push-button plates 2-foldArt.-No. 2591808:Push-button plates 3-foldArt.-No. 2591809:Push-button plates 4-fold

Push-button housing:

Flush-mounted housing for installing the push-button panels in building boards, dry- or masonry walls. Material: polystyrene (PS), black. Supplied with a protective cover made of EPS to define a clear tile edge and to protect against contamination of the interior.

Art.-No. 2591810:Housing 1-fold, Flush-mountedArt.-No. 2591811:Housing 2-fold, Flush-mountedArt.-No. 2591812:Housing 3-fold, Flush-mountedArt.-No. 2591813:Housing 4-fold, Flush-mounted

Mounting material



Connector pieces stainless steel DS connector piece

Ø30 to Ø22 mm Art.-No. 2591273

DS connector piece Ø35 to Ø30 mm Art.-No. 2591272

DS connector piece Ø45 to Ø22 mm Art.-No. 2560325

DS connector piece Ø45 to Ø35 mm Art.-No. 2591271 **Connector piece bow** Nickel-plated copper pipe with two clamps Bow Ø22 mm Art.-No. 2402772

Bow Ø35 mm Art.-No. 2402771 **Connector piece bow** Stainless steel Lieferung without clamps Bow Ø30 mm Art.-No. 2591252

Bow Ø45 mm Art.-No. 2591274 Y- Hose connector piece Stainless steel DS Y- Hose connector piece 3 x Ø22 mm Art.-No. 1103447

DS Y- Hose connector piece 1 x Ø45 mm 2 xØ35 mm Art.-No. 2563944

DS Y- Hose connector piece 3 x Ø45 mm Art.-No. 1101164

T-Piece

Copper tube nickel plated T-piece Ø22 mm Artikel No. 2402775

T-piece Ø 35 mm Artikel No. 2402773

T-piece Ø 35/22 mm Artikel No. 2402774 Hose connection

Hose connection Ø22 mm Art.-No. 2553669

Hose connection Ø 35 mm Art.-No. 2402776

Hose connection Ø30 mm Art.-No. 2591020

Hose connection Ø45 mm Art.-No. 2569589



Steam hose connection incl. condensate trap

Hose reduction Hose reduction Ø35 to Ø22 mm Art.-No. 2401133



Funnel-Syphon Funnel-Syphon SET Viega DN40 Art.-No. 2595474

Condensate hose Condensate hose KS10, 12/8 mm up to 50 m roll lenght. Specify desired length when ordering Art.-No. 1103350

Condensate trap

for ES4 and AT4D

Art.-No. 2560515 for 5/8 kg/h

Art.-No. 2560516 for 15kg/h Art.-No. 2560517 for 23/32kg/h Art.-No. 2560954 for 45/65kg/h



Inlet Filter Z261

Condensate draining

Art.-No.1100416 Fast closing block valve

Technical data:

Condensate draining DS22 Ø22/31 mm, Art.-No. 2569286

Condensate draining DS35 Ø 35/46 mm, Art.-No. 2553793

Condensate draining DS60 Ø30/40 mm, Art.-No. 2592472 Condensate draining DS80 Ø45/57 mm, Art.-No. 2588469

Connections	Inlet/Outlet 3/8"i
Material	Filter frame brass
Housing	PA6
Fabric	Pa 6.6
Mesh size	125µ
Thread Ø	80μ

Water treatment unit RO-H



Water treatment units RO-H and RO-A:

Reverse osmosis (RO) is an effective and economic way of removing minerals from water. By removing the minerals from a humidifier's supply water, the limescale that builds up in the system is virtually eliminated. This results in a much lower level of required maintenance in all types of humidifier as well as in reduced energy consumption in steam humidifiers. For a steam capacity of up to 16 kg for the Condair Omega and up to 10 kg for the Condair Omega Pro, the RO-H system is suitable. For higher steam capacities there is the efficient Condair water treatment system RO-A.

Water treatment unit RO-H

Voltage: AC 110-240, 50-60Hz, 75W Pure water output : 5°C 20l/h Max. pure water production: 1.0l/min Inlet water pressure: 0..6...3.5bar Water inlet temperature: 5–25 °C Salt retention rate: 95- 98 % Housing dimensions: Height: 470 mm, Width: 338 mm, Depth: 250 mm Art.-No. 2600217: Condair RO-HM

Option:

Art.-No. 2600081: Filter set for water supply to RO-H Art.-No. 2600239: RO-H Leakage pan Art.-No. 2600083: External leakage sensor, set Art.-No. 2600257: RO-H armored hose set Art.-No. 2600230: Adjustable pressure reducer 1/2" BSF RBM 3bar

Water treatment unit RO-A



Water treatment unit RO-A

Voltage and power: 230V/1~/50...60Hz. Pure water output at 5°C: 40 l/h Pure water output at 15°C: 70 l/h Water inlet pressure: 1,5-6 bar Water inlet temperature: 5- 20°C Salt retention rate: 95-98 % Housing dimensions: Height: 815 mm, Width: 572 mm, Depth: 485 mm Net weight: 54.0 kg



Art.-No. 51001: Condair RO-A 40 Art.-No. 51503: Condair RO-A 40 CH Art.-No. 51507: Condair RO-A 40 UK Art.-No. 51499: Condair RO-A 40 UL inclusive cover Other sizes on request

Cover

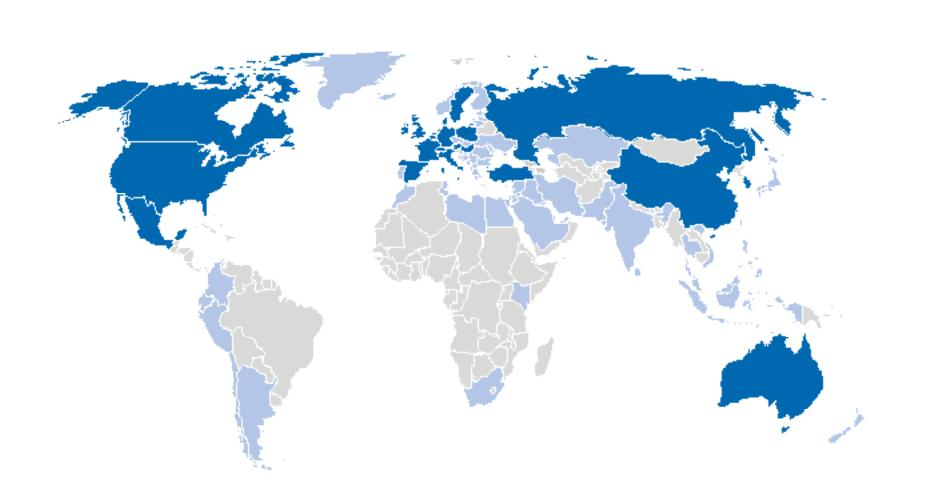
Art.-No. 51007: Cover Condair RO-A

conda

external Display

Options:

Art.-No. 51005: External display (with 4m cable) Art.-No. 51498: External display (with RFI and 4m cable) Art.-No. 51513: Condair RO-A Leckage, Leak Sensor Art.-No. 51514: Double filter unit 20" Art.-No. 51497: SoftCab 25 DR water softener Art.-No. 50060: External Pure water tank 120 L Art.-No. 8006: Salt briquettes 25kg



information.

or missing i

We assume no liability for

03/2023

Condair Group AG Gwattstrasse 17, 8808 Pfäffikon/SZ Tel. +41 +41 55 416 61 11 ch.info@condair.com, www.condair.ch



Fotos: Condair AG, Fotolia and Shutterstock